
Steelcase[®]



Volum Art Storage

Visit steelcase.com



f facebook.com/Steelcase



y twitter.com/Steelcase



youtube.com/SteelcaseTV





Simply more effective storage


A workplace becomes more effective with convenient, versatile storage: components that provide easily accessible content and materials, contribute to workplace collaboration, support varying levels of privacy and offer a pleasing aesthetic.

Volum Art provides a complete family of storage elements to meet the widest range of storage needs, with no compromise on aesthetic or function.

A refined aesthetic

With a crisp, clean design and choices in materials, Volum Art compliments a wide range of workplace environments. With Volum Art, workers will find a welcoming and inspiring environment.










Add natural inspiration and enhance space separation with a niche option for plants on Volum Art storage.



Standing height cabinets support impromptu discussion and collaboration.

Essential components

The Volum Art family of storage supports a full range of needs, from individual pedestals to mid-size cupboards and large cabinets. Choose from two pedestal combinations and different cabinet heights to create a varied landscape, provide workspace separation, and support varying needs for privacy and collaboration.



Functional simplicity

Volum Art combines a family of products with robust performance, providing planning flexibility and easy integration with other Steelcase components.



EFFICIENT ORGANISATION

Pen trays and interior drawer dividers keep tools at hand and free up space on the worksurface.

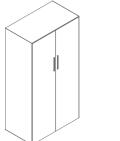


A FUNCTIONAL DESIGN

This storage family offers a smart design that adapts to all Steelcase's desk ranges, be it a bench or an individual desk, allowing a large choice of combinations.

SUSTAINABILITY

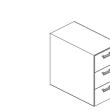
CUPBOARDS







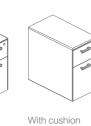


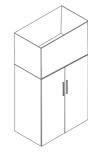


3 drawers

PEDESTALS

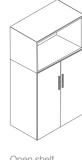






Planter

STACKABLE UNITS



Open shelf

DESIGNING FOR THE ENVIRONMENT REQUIRES INNOVATIVE THINKING AND SOLUTIONS.



LIFE CYCLE ASSESSMENT

Steelcase considers each phase of the life cycle: from materials extraction, production, transport, use and reuse, through the end of its life.

CERTIFICATIONS

To show continuous improvement, Steelcase communicates the environmental and social performance of its products through voluntary labels and declarations.

Fronts & back surface materials can be personalised with:

- Pedestal: melamine &/or steel

Laminated hinged doors

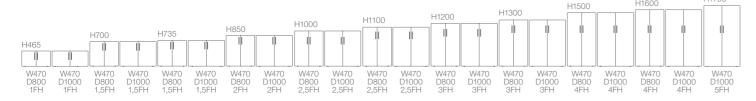
Steel hinged doors

- Cupboard: laminated hinged doors/steel hinged doors/glass hinged doors

Carcass (pedestal & cupboard) is offered in steel only.

DIMENSIONS

CUPBOARDS



PEDESTALS





As option: either no holes or with holes to use with stackable units. The planter and open shelf can be stacked on to the following cupboard heights (W800): H465mm, H700mm, 735mm, H850mm, H1000mm, H1100mm, H1200mm, H1300mm.

LOW STORAGE AND STACKABLE UNITS





SURFACE MATERIALS

DECOR

AT Acacia

W5 Walnut

WY Snow

Solid oak

Surface materials shown in brochure:

WOOD LEGS



4xFeet/Legs for cupboards between Heights H465-1500mm. Wood legs at H150mm in height. Adjustable leveling up to 15mm, located at the base.

PAINT

MG Merle

MI Midnight metallic

PB Pearl Black

HANDLES

Large selection of handle types available.



SL Silver

WG Arctic white gloss





GLASS

XC0 White glass



refurbishing, charitable donation, or recycling.

Designed for quick and easy disassembly of materials.

95% effectively recyclable by weight, according to the current waste

Primary plastic parts clearly labelled for easy sorting and effective recycling, according to ISO 11469.

Contains 30% recycled materials, by weight.

Is made with wood sourced from responsibly managed forests.

Packaged with 100% recycled cardboard.

PRODUCTION

MATERIALS

Final assembly of Volum Art is in Madrid, Spain, by Steelcase, for the EMEA (Europe, Middle East and Africa) market.

TRANSPORT

This phase includes downstream transports.

Optimised packaging to keep transportation volumes as low as possible and improve filling rates.

USE

Designed for a long product life, with replaceable parts that are easy

Limited substances harmful to health and indoor air quality.

Maintenance information available upon request.

END OF LIFE

Designed to enable responsible end of use strategies - selling,

disposal schemes.

PRODUCT

EPD - Environmental Product Declaration - Targeted

PEP - Product Environmental Profile - Targeted

NF Environnement - Targeted

Indoor Advantage™ Gold

MATERIALS

PEFC - Programme for the Endorsement of Forest Certification

E1 - Low concentration of formaldehyde in wood

FSC - Forest Stewardship Council

PLANTS

ISO 14001 - Environmental management system

FIND OUT MORE

Sustainability related actions and results are annually communicated in the Steelcase Corporate Sustainability Report. More environmental details available upon request.

Colours are representative and may vary slightly from actual material.

10 11